

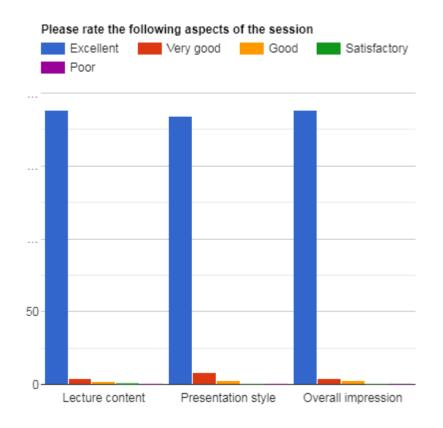
# Summary Feedback

## FRCR 2B Autumn 2021 Exam ST4 Teaching

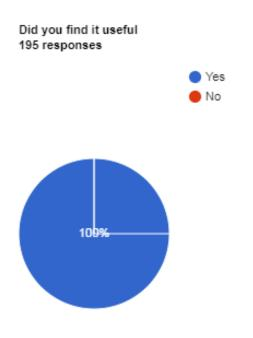
## Mini Basildon A to Zee Obs and Gynae (28<sup>th</sup> September 2021) Delivered By: (Anjali Sujith)

#### Summary Points:

- FRCR 2B Autumn 2021 Exam ST4 teaching: 3 hours teaching time
- Total Attendees: 501 from 39 Countries (Aruba, Australia, Bahrain, Bangladesh, Canada, China, Czech Republic, Dominica, Egypt, Ghana, Hong Kong, India, Indonesia, Iraq, Ireland, Kenya, Kuwait, Malaysia, Myanmar, Namibia, Nepal, Nigeria, Oman, Pakistan, Poland, Qatar, Saudi Arabia, Singapore, South Africa, Spain, Sri Lanka, Sudan, Tanzania, Turkey, UAE, UK, USA, Yemen, Zambia).
- Total feedback received from 195 participants



#### Mini Basildon A to Zee Obs and Gynae



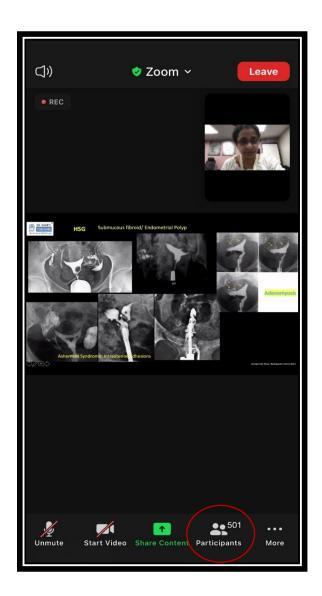
### **Testimonials**

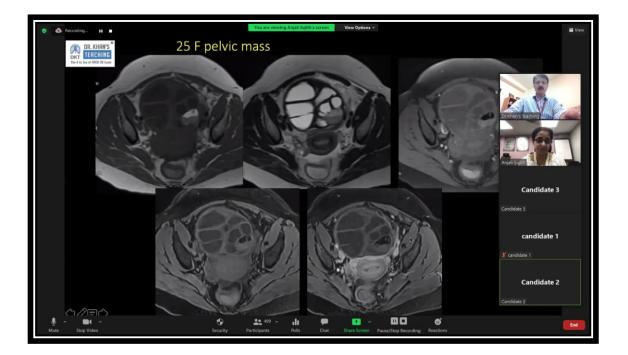
- "An absolute masterclass in gynae imaging, I always hated this topic and found it so confusing but Dr Sujith demystified it, and even made it very enjoyable to learn about. Loved it entirely. Very grateful to Dr Sujith and Dr Khan" (UK).
- Excellent slides, cases, clear and concise teaching, she has made Gynecology seem easy and is definitely the best gynecology teaching I have received in radiology training, it is not only useful for FRCR 2b exams but also useful for daily work or should I decided to do sub specialist blocks in Gynae and Radiology (UK).
- I liked the way madam taught every case, just superb (Pakistan).
- Great teaching (UK).
- Dr Sujith went through the basics in a systematic fashion which was a very useful pre exam revision (UK).
- Just wow! I did not miss any point. It is very pedagogic. She approached the subject in order in detail. I learned lots of thing (Algeria).
- The beautiful lecturer is so patient with the candidates and allows them to correct their mistakes by repeating cases they initially misinterpreted (Nigeria).
- Massive thumbs up (Ghana).
- Excellent lecture:) Dr Sujith is an excellent teacher. Thank you Dr Khan (UK).
- Awesome session. Thank you so much, madam (Bahamas).
- Perfect, Perfect and Perfect!! (UK).
- Excellent Talk (Nigeria).
- Superb (Pakistan).
- Exhaustive coverage of Gynae radiology. Thanks a lot (Pakistan).
- Great (India).
- Excellent lecture. Would love more lectures from Dr Anjali. Thanks (India).
- Amazing (UK).
- Very helpful (UK).
- Thank you Dr. Khan and Dr. Anjali (USA).

- Excellent Teaching (Pakistan).
- Superb (Saudi Arabia).
- Excellent teaching, Especially today (Pakistan).
- Excellent amazing teaching and cases (Egypt).
- Superb & Excellent (Egypt).
- Excellent teaching skills!! (Saudi Arabia).
- Excellent session. Thank you very much! (UK).
- Very interesting (Qatar).
- Excellent teaching! (Kenya).
- Amazing (Pakistan).
- Great presentation (UK).
- A wonderful rendition of selfless teaching. May god bless you (South Africa).
- Excellent and useful session (UK).
- Very nice (Pakistan).
- "Fantastic, hope to see similar approach of teaching simple and easy to follow. Hope to see Dr Anjali in future webinars" (Algeria).
- Super excellent (UK).
- Very good discussion and explained v well, good teaching style (UK).
- Fantastic (UK).
- Very V. good session. Great teaching (Pakistan).
- It was good (Pakistan).
- Very good targeted lecture (Oman).
- Excellent session with beautiful briefing (Pakistan).
- Very good teaching (Oman).
- Very satisfied (Sudan).
- Very informative, thankful (Saudi Arabia).
- Brilliant (Pakistan).
- Excellent teaching and content (UK).
- Super excellent thank you so much (Egypt).
- Thankful (Egypt).
- Thank you Dr Anjali and Dr Sami Khan (Pakistan).
- Excellent presentation (UK).
- Great effort (Pakistan).
- "Really amazing session, Thanks a lot" (Sudan).
- Nice way of teaching and excellent cases (Pakistan).
- Thank you Dr Khan (UK).
- Best Radiology teaching sessions (Pakistan).
- Excellent talk (Pakistan).
- Brilliant session as usual (Egypt).
- Excellent overview (UK).
- Wow! (Egypt).
- Fantastic (Sudan).
- Another session from madam would be excellent (Pakistan).
- Everything was excellent (Egypt).
- Keep it up (Pakistan).
- It was very good (Oman).
- It was great (Pakistan).

- It was perfect (Pakistan).
- Nice teaching (Canada).
- The lecturers explain like this lady (Qatar).
- It is the best (Pakistan).
- Great Teaching (Pakistan).
- Excellent tips (Oman).
- Good systematic teaching of O&G with useful cases. Great refresher (UK).
- Very Detailed Teaching By Dr Anjali (Nigeria).
- I Liked the speaker and the topic (Saudi Arabia).
- Very good cases (Pakistan).
- Very good cases. Very good quality of images (UAE).
- Very simplified approach keeping all the important information flowing smoothly. Excellent lecture (India).
- Practical and helping in my daily work and bridging my knowledge gap in OBS/GYN imaging (UAE).
- Nice case based discussion (UK).
- I liked the teaching method (Pakistan).
- Very useful (UK).
- Good lecture and discussion (UAE).
- Very useful lecture (UK).
- Very well organized (UK).
- Best teacher (Pakistan).
- Very informative (Canada).
- Very good thorough presentation. excellent even for a junior trainee (UK).
- Variety of useful Gynae cases with patient explanation! (Myanmar).
- Great teaching (Pakistan).
- I liked her teaching style (Pakistan).
- Every type of case covered (Pakistan).
- Great explanation for the cases (Egypt).
- Great teaching and cases (UAE).
- Excellent review of various topics with various cases (Saudi Arabia).
- Excellent lecture (Saudi Arabia).
- Really nice name organized teaching with summary of key points. Easy to follow and clear communication (UK).
- I liked her explanation in very interesting detail (Qatar).
- Excellent session (Pakistan).
- Great cases with very good explanations (UK).
- Conceptual teaching (India).
- Great images for staging of gynaecological cancers and clarification by Dr. Anjali. speaker is amazing (Myanmar).
- Very good patient explaining (UK).
- Very good case selection (Pakistan).
- Excellent teaching and case collection (India).
- Most useful (Saudi Arabia).
- Great, best session (Pakistan).
- Succinct clear explanation (India).
- All aspects were valuable (Pakistan).
- Too much useful in daily practice (Pakistan).

- "Excellent overview of gynae cases. Good pace with candidates and moved cases along appropriately to enable getting through the cases" (UK).
- All parts were organized and systematic (Egypt).
- Wonderful session (Pakistan).
- Excellent session, covered all major topics, v. comprehensive and informative (Pakistan).
- Very clearly explained nearly all the gynecological pathologies. Excellent presentation (UK).
- Very well formulated (Pakistan).
- Wonderful variety of cases (UK).
- Perfect coverage (Saudi Arabia).
- Very interesting (Saudi Arabia).
- Great session (Pakistan).
- Excellent teaching on unfamiliar topics (UK).
- Demonstration of gynae pathologies with MR. Not commonly used in our setting. Mention of specific protocol also very useful (Ghana).
- The perfect real life scenario, the MRI protocol, the summary of case after the candidate (Sudan).
- Amazing session Sir (India).





=====XX=====XX======XX========